

**Joint Base San Antonio – Randolph** PWS ID: TX0150115

QUALITY. ONE MORE WAY WE KEEP LIFE FLOWING.





Once again, we proudly present our Annual Water Quality Report, also referred to as a Consumer Confidence Report (CCR). CCRs let consumers know what contaminants, if any, were detected in their drinking water as well as related potential health effects. CCRs also include details about where your water comes from and how it is treated. Additionally, they educate customers on what it takes to deliver safe drinking water and highlight the need to protect drinking water sources.

American Water Military Service Group is committed to delivering high quality drinking water service. To that end, we remain vigilant in meeting the challenges of source water protection, water conservation, environmental compliance, sustainability and community education while continuing to serve the needs of all our water users.

### **TABLE OF CONTENTS**

What is a Consumer Confidence Report	2						
A message from our President	3						
About Your Drinking Water Supply	4						
What are the Sources of Contaminants?	5						
Protecting Your Drinking Water Supply	6						
About Lead	7						
<ul><li>Important Information About Your Water</li><li>Fluoride</li><li>Cryptosporidium</li><li>Nitrates</li></ul>	8-9						
Water Quality Results	10						
Definitions of Terms Used in Document	11						
Water Quality Results/Violations: Tables							
Tested for, But Not Detected	15						
About Us	16						
Contact Us	17						

### A message from American Water's Military Services Group President

American Water's Military Services Group owns and operates water and wastewater utilities under the Utilities Privatization program and proudly provides water and wastewater services to military communities around the country, including yours. Our Company's Vision – "We Keep Life Flowing" - drives everything we do for you, our customers. To reinforce our vision and maintain your trust, it's important that we share with you information about our commitment to providing high-quality water service.

I am pleased to provide you with the 2022 Annual Water Quality Report with detailed information about the source and quality of your drinking water. We have prepared this report using the data from water quality testing conducted for your local water system from January through December 2022.

With equal importance, we place a strong focus on acting as stewards of our environment. In all the communities we serve, we work closely with the local directorates of public works, civil engineering squadrons, local environmental departments, and state regulatory agencies to protect environmental quality, educate customers on how to use water wisely, and ensure the high quality of your drinking water every day.

At American Water, our values – safety, trust, environmental leadership, teamwork, and high performance – mean more than simply making water available "on-demand". It means every employee working to deliver a key resource for public health, fire protection, mission assurance, the economy, and the overall quality of life we all enjoy. For more information or for additional copies of this report, visit us online at www.amwater.com.

Steve Curtis Military Services Group American Water This report contains important information about your drinking water. Translate it or speak with someone who understands it at (210-965-8574), Monday-Friday, 7 a.m. to 4 p.m.



### ATTENTION: Landlords and Apartment Owners

Please share a copy of this notice with your tenants. It includes important information about their drinking water quality.



### WHERE YOUR WATER COMES FROM

The raw drinking water supply is from 5 groundwater wells located in the Martinez Creek-Cibolo Creek watershed. You may find more information at <a href="https://mywaterway.epa.gov/">https://mywaterway.epa.gov/</a>.

The Texas Commission for Environmental Quality completed a source water assessment for the Martinez Creek-Cibolo Creek System in 2022 to meet Federal requirements of the Safe Drinking Water Act. The study looked at the drainage area and ranked its vulnerability to contamination. The Martinez Creek-Cibolo Creek watershed is considered in good condition for all parameters except recreational use.

To get a copy of the assessment, contact TCEQ Region 13, San Antonio 210-490-3096 or go to:: <a href="https://www.tceq.texas.gov/waterquality/assessment/20twqi/20txir">https://www.tceq.texas.gov/waterquality/assessment/20twqi/20txir</a>

Disinfection treatment: Groundwater supplies are disinfected with chlorine to maintain water quality in the distribution system.



### QUICK FACTS ABOUT THE JBSA RANDOLPH SYSTEM

**Communities served:**Randolph Air Force Base

#### Water source:

5 Groundwater wells provide water for this system

Average amount of water supplied to customers on a daily basis: 0.574MGD



### SPECIAL HEALTH INFORMATION

Some people may be more vulnerable to contaminants in drinking water than the general population. Immuno-compromised persons such as persons with cancer undergoing chemotherapy, persons who have undergone organ transplants, people with HIV/AIDS or other immune system disorders, some elderly, and infants can be particularly at risk from infections. These people should seek advice about drinking water from their health care providers. EPA/Centers for Disease Control and Prevention (CDC) guidelines on appropriate means to lessen the risk of infection by Cryptosporidium and other microbial contaminants are available from the Safe Drinking Water Hotline (800-426-4791).

### What are the **Sources of Contaminants**?

To provide tap water that is safe to drink, EPA prescribes regulations which limit the amount of certain contaminants in water provided by public water systems. U.S. Food and Drug Administration (FDA) regulations establish limits for contaminants in bottled water which must provide the same protection for public health.

Drinking water, including bottled water, may reasonably be expected to contain at least small amounts of some contaminants. The presence of contaminants does not necessarily indicate that water poses a health risk. More information about contaminants and potential health effects can be

Agency's Safe Drinking Water Hotline (800-426-4791).

obtained by calling the Environmental Protection

The sources of drinking water (both tap water and bottled water) include rivers, lakes, streams, ponds, reservoirs, springs, aquifers and/or groundwater. As water travels over the surface of the land or through the ground, it dissolves naturally-occurring minerals and, in some cases, radioactive material, and can pick up substances resulting from the presence of animals or from human activity.

### CONTAMINANTS THAT MAY BE PRESENT IN SOURCE WATER INCLUDE:

Microbial Contaminants	such as viruses and bacteria, which may come from sewage treatment plants, septic systems, agricultural livestock operations, and wildlife.
Inorganic Contaminants	such as salts and metals, which can be naturally occurring or may result from urban storm water runoff, industrial or domestic wastewater discharges, oil and gas production, mining, or farming.
Pesticides and Herbicides	which may come from a variety of sources, such as agriculture, urban storm water runoff, and residential uses.
Organic Chemical Contaminants	including synthetic and volatile organic chemicals, which are by-products of industrial processes and petroleum production, and may also, come from gas stations, urban storm water runoff, and septic systems.
Radioactive Contaminants	which can be naturally occurring or may be the result of oil and gas production and mining activities.



### Protecting Your Drinking Water Supply

Protecting drinking water at its source is an important part of the process to treat and deliver high quality water. It takes a community effort to protect our shared water resources. This includes utilities, businesses, residents, government agencies and organizations. Everyone who lives, works, and plays in the area has a role and stake in clean water supplies.

### WHAT CAN YOU DO?

Quality drinking water starts upstream. Everyone can help maintain and improve drinking water supplies through the following actions:

- Properly dispose of pharmaceuticals, household chemicals, oils and paints.
   Materials can impact water ways if poured down the drain, flushed down the toilet, or dumped on the ground.
- Check for leaks from automobiles and heating fuel tanks. Clean up any spills using an absorbent material like cat litter. Sweep up the material and put it in a sealed bag in the trash.
- Clean up after your pets and limit the use of fertilizers and pesticides.
- Take part in watershed activities.

Report any spills, illegal dumping or suspicious activity to The EMCS Service Desk or Military Police.

#### FOR MORE INFORMATION

To learn more about your water supply and local activities, visit us online at www.amwater.com

### **Public Participation**

Public input concerning water quality is always welcome. Water quality suggestions may be forwarded directly to the following:

Mail: P.O. Box 276260

San Antonio, TX 78227

Phone: (210) 965-8574.

The web sites of US EPA Office of Water, the Centers for Disease Control and Prevention, and Texas Department of Environmental Quality (TCEQ) provide a substantial amount of information on many issues relating to water resources, water conservation, and public health. You may visit these sites as well as American Water's website at the following addresses:

Centers for Disease Control and Prevention www.cdc.gov

United States Environmental Protection Agency www.epa.gov/safewater

Texas Commission of Environmental Quality www.TCEQ.com

American Water www.amwater.com

American Water Works Association www.awwa.org

Safe Drinking Water Hotline: (800) 426-4791

### About **Lead**

If present, elevated levels of lead can cause serious health problems, especially for pregnant women and young children. Lead in drinking water is primarily from materials and components associated with service lines and home plumbing. American Water is responsible for providing high quality drinking water, but cannot control the variety of materials used in plumbing components. When your water has been sitting for several hours. you can minimize the potential for lead exposure by flushing your tap for 30 seconds to 2 minutes before using water for drinking or cooking. If you are concerned about lead in your water, you may wish to have your water tested. Information on lead in drinking water, testing methods, and steps you can take to minimize exposure is available from the Safe Drinking Water Hotline or at http://www.epa.gov/safewater/lead.

### The most common source of lead in tap water is from the customer's plumbing and their service line.

Our water mains are not made of lead; however, the water service line that carries the water from the water main in the street to your home could be. Homeowners' service lines may be made of lead, copper, galvanized steel or plastic. You can assess your service line material where it enters your home, typically in your basement, crawl space or garage, near the inlet valve.

### MINIMIZING YOUR POTENTIAL EXPOSURE

You cannot see, smell or taste lead, and boiling water will not remove lead. Here are steps you can take to reduce your potential exposure if lead exists in your home plumbing.

### CHECK YOUR PLUMBING AND SERVICE LINE

If you live in an older home, consider having a licensed plumber check your plumbing for lead. If your service line is made of lead, and you're planning to replace it, be sure to contact us at (210) 965-8574.



**1. Flush your taps.** The longer the water lies dormant in your home's plumbing, the more lead it might contain. If the water in your faucet has gone unused for more than six hours, flush the tap with cold water for 30 seconds to two minutes before drinking or using it to cook. To conserve water, catch the running water and use it to water your plants.



2. Use cold water for drinking and cooking. Hot water has the potential to contain more lead than cold water. If hot water is needed for cooking, heat cold water on the stove or in the microwave.



3. Routinely remove and clean all faucet aerators.



4. Look for the "Lead Free" label when replacing or installing plumbing fixtures.



5. Follow manufacturer's instructions for replacing water filters in household appliances, such as refrigerators and ice makers, as well as home water treatment units and pitchers. Look for NSF 53 certified filters.



6. Flush after plumbing changes. Changes to your service line, meter, or interior plumbing may result in sediment, possibly containing lead, in your water supply. Remove the strainers from each faucet and run the water for 3 to 5 minutes.

# Important Information About **Drinking Water**

### **FLUORIDE**

Fluoride is a naturally occurring substance. It can be present in drinking water from two sources:

- 1. By nature when groundwater comes into contact with fluoride-containing minerals naturally present in the earth: or
- 2. By a water purveyor through addition of fluoride to the water they are providing in the distribution system.

The JBSA-Lackland System treats the potable water using fluoride addition. Fluoride chemical addition is adjusted to dose an optimal fluoride level of 0.7 parts per million (ppm) and a control range of 0.4 ppm to 2.0 ppm to comply with the state's Water Fluoridation Standards.

If you have any questions on fluoride, please call American Water's Customer Service Center at (210) 965-8374.

### **NITRATES**

Nitrate in drinking water at levels above 10 ppm is a health risk for infants of less than six months of age. High nitrate levels in drinking water can cause blue baby syndrome. Nitrate levels may rise quickly for short periods of time because of rainfall or agricultural activity. If you are caring for an infant you should ask advice from your health care provider.

## UNREGULATED CONTAMINANT MONITORING RULE (UCMR)

The EPA created the Unregulated Contaminants Monitoring Rule (UCMR) to assist them in determining the occurrence of unregulated contaminants in drinking water and whether new regulations are warranted. The first Unregulated Contaminants Monitoring Rule (UCMR1) testing was completed in 2003 for a list of contaminants specified by the EPA. Unregulated contaminants are those for which the EPA has not established drinking water standards. UCMR2 testing was conducted between November 2008 and August 2009, and UCMR3 assessment monitoring was conducted between January 2013 and December 2016. The fourth list of contaminants to monitor as part of the UCMR was published by the EPA in December 2016. UCMR4 testing began in 2018 and was completed in 2020. The results from the UCMR monitoring are reported directly to the EPA. The results of this monitoring are incorporated in the data tables in this report as appropriate. For more information, contact our Customer Service Center at 210-965-8574.





### **PFAS**

Per- and polyfluoroalkyl substances (PFAS) are manufactured chemicals used in many household products including nonstick cookware (e.g., Teflon™), stain repellants (e.g., Scotchgard™), and waterproofing (e.g., GORE-TEX™). They are also used in industrial applications such as in firefighting foams and electronics production. There are thousands of PFAS chemicals, and they persist in the environment. Two well-known PFAS chemicals are perfluorooctanoic acid (PFOA) and perfluorooctane sulfonic acid (PFOS). These were phased out of production in the United States and replaced by hexafluoropropylene oxide-dimer acid (commonly known as GenX), perfluorobutane sulfonic acid (PFBS) and others.

In 2024, JBSA- Randolph will be checking our drinking water for 29 PFAS chemicals through our participation in the U.S. EPA Unregulated Contaminant Monitoring Rule program, or UCMR. Through the UCMR program, water systems collect data on a group of contaminants that are currently not regulated in drinking water at the federal level. U.S. EPA uses this information when deciding if it needs to create new drinking water limits.

The science and regulation of PFAS and other contaminants is always evolving, and American Water strives to be a leader in research and development. PFAS contamination is one of the most rapidly changing areas in the drinking water field. We have invested in our own independent research, as well as engaging with other experts in the field to understand PFAS occurrence in the environment. We are also actively assessing treatment technologies that can effectively remove PFAS from drinking water, because we believe that investment in research is critically important to addressing this issue.

Œ

American Water has a history of leading research to understand contaminants that can make their way through the environment. Our dedicated scientists work with leaders in the water community to develop methods to detect, sample, measure and address these contaminants. Because investment in research is critical to address PFAS, American Water actively assesses treatment technologies that can effectively remove PFAS from drinking water.

Lauren A. Weinrich, Ph.D. Principal Scientist



# Water Quality **Results**

### **WATER QUALITY STATEMENT**

We are pleased to report that during calendar year 2022, the results of testing of your drinking water complied with all state and federal drinking water requirements.

For your information, we have compiled a list in the table below showing the testing of your drinking water during 2022. The Texas Commision of Environmental Quality (TCEQ) allows us to monitor for some contaminants less than once per year because the concentration of the contaminants does not change frequently. Some of our data, though representative, are more than one year old.

### Definitions of Terms Used in This Report

**Action Level (AL):** The concentration of a contaminant, which, if exceeded, triggers treatment or other requirements, that a water system must follow.

**LRAA:** Locational Running Annual Average

### Maximum Contaminant Level (MCL):

The highest level of a contaminant that is allowed in drinking water. MCLs are set as close to the MCLGs as feasible using the best available treatment technology. Secondary MCLs (SMCL) are set to protect the odor, taste, and appearance of drinking water.

Maximum Contaminant Level Goal (MCLG): The level of a contaminant in drinking water below which there is no known or expected risk to health. MCLGs allow for a margin of safety.

Maximum Residual Disinfectant
Level (MRDL): The highest level of
disinfectant allowed in drinking water.
There is convincing evidence that
addition of a disinfectant is necessary
for control of microbial contaminants.

Maximum Residual Disinfectant Level Goal (MRDLG): The level of a drinking water disinfectant below which there is no known or expected risk to health. MRDLGs do not reflect the benefits of the use of disinfectants to control microbial contaminants.

MFL: Million fibers per liter.

micromhos per centimeter (µmhos/

cm): A measure of electrical

conductance.

NA: Not applicable

N/A: No data available

ND: Not detected

**Nephelometric Turbidity Units (NTU):** 

Measurement of the clarity, or turbidity, of the water.

**pH:** A measurement of acidity, 7.0 being neutral.

### picocuries per liter (pCi/L):

Measurement of the natural rate of disintegration of radioactive contaminants in water (also beta particles).

**parts per billion (ppb):** One part substance per billion parts water, or micrograms per liter.

**parts per million (ppm):** One part substance per million parts water, or milligrams per liter.

**parts per trillion (ppt):** One part substance per trillion parts water, or nanograms per liter.

**Primary Drinking Water Standard** (**PDWS**): MCLs for contaminants that affect health along with their monitoring and reporting requirements and water treatment requirements.

RAA: Running Annual Average

**Secondary Maximum Contaminant Level (SMCL):** Secondary MCLs are set to protect the odor, taste, and appearance of drinking water.

TON: Threshold Odor Number

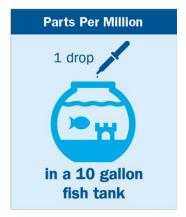
**Total Dissolved Solids (TDS):** An overall indicator of the amount of minerals in water.


**Treatment Technique (TT):** A required process intended to reduce the level of a contaminant in drinking water.

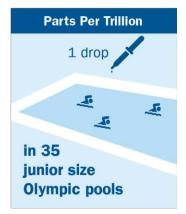
**Variances and Exemptions:** State or EPA permission not to meet an MCL or utilize a treatment technique under certain conditions.

%: Percent

### **MEASUREMENTS**







### Water Quality **Results**

American Water Military Service Group – Randolph AFB conducts extensive monitoring to determine if your water meets all water quality standards. The detections of our monitoring are reported in the following tables. While most monitoring was conducted in 2022, certain substances are monitored less than once per year because the levels do not change frequently. For help with interpreting the tables below, see the "Definition of Terms Used in This Report" on the previous page.

### **HOW TO READ THIS TABLE (FROM LEFT TO RIGHT)**

- Starting with Substance (with units), read across.
- Year Sampled is usually in 2022, but may be a prior year.
- A Yes under Compliance Achieved means the amount of the substance met government requirements.
- MCLG/MRDLG is the goal level for that substance (this may be lower than what is allowed).
- MCL/MRDL/TT/Action Level shows the highest level of substance (contaminant) allowed.
- Highest, Lowest or Average Compliance Result represents the measured amount detected.
- Range tells the highest and lowest amounts measured.
- Typical Source tells where the substance usually originates.

Some unregulated substances are measured, but maximum contaminant levels have not been established by the government. These contaminants are shown for your information.

### NOTE: Regulated contaminants not listed in this table were not found in the treated water supply.

LEAD AND COPPER MONITORING PROGRAM At least 30 tap water samples collected at customers' taps every 3 years								
Substance (with units)	Year Sampled	Compliance Achieved	MCLG	Action Level (AL)	90 <sup>th</sup> Percentile	No. of Homes Sampled	Homes Above Action Level	Typical Source
Lead	2021	Yes	0	15	0	21	0	Corrosion of household plumbing systems.
Copper (ppm)	2021	Yes	1.3	1.3	0.6	21	0	Corrosion of household plumbing systems.

TOTAL COLIFORM RULE - At least 10 samples collected each month in the distribution system									
Substance (with units)	Year Sampled	Compliance Achieved	MCLG	MCL	Highest No. of Samples	Typical Source			
Total Coliform	2022	Yes	NA	TT = No more than 1 positive monthly sample	0	Naturally present in the environment.			
E. Coli	2022	Yes	0	TT = No confirmed samples	0	Human and animal fecal waste.			

NOTE: Coliforms are bacteria that are naturally present in the environment and are used as an indicator of the general bacteriological quality of the water. We are reporting the highest percentage of positive samples / highest number of positive samples in any month.

DISINFECTION BYPRODUCTS - Collected in the Distribution System										
Substance (with units)	Year Sampled	Compliance Achieved	MCLG	MCL	Highest Compliance Result	Range Detected	Typical Source			
Total Trihalomethanes (TTHMs) (ppb)	2022	Yes	NA	80	7.58	1.4 to 11.4	By-product of drinking water disinfection.			
Haloacetic Acids (HAAs) (ppb)	2022	Yes	NA	60	1.8	1.0 to 1.8	By-product of drinking water disinfection.			

NOTE: Compliance is based on the running annual average at each location. The Highest Compliance Result reflects the highest average at any location and the Range Detected reflects all samples from this year used to calculate the running annual average.

DISINFECTANTS - Collected in the Distribution System										
Substance (with units)	Year Sampled	Compliance Achieved	MCLG	MCL	Highest Compliance Result	Range Detected	Typical Source			
Chlorine (ppm) (Distribution System)	2022	Yes	MRDLG = 4	4	2.08	0.30 to 2.10	Water additive used to control microbes.			

<sup>1 -</sup> Data represents the highest monthly average of chlorine residuals measured throughout our distribution system.

OTHER REGULATED SUBSTANCES- Collected at the Treatment Plant									
Substance (with units)	Year Sampled	Compliance Achieved	MCLG	MCL	Highest Compliance Result	Range Detected	Typical Source		
Barium (ppm)	2021	Yes	2	2	0.134	0.134 to 0.134	Discharge of drilling wastes; discharge from metal refineries; erosion of natural deposits.		
Gross Alpha (pCi/L)	2021	Yes	0	15	3.3	0.00 to 3.3	Natural decay or uranium in rocks and soil.		
Fluoride (ppm)	2022	Yes	4	4	1.24	0.48 to 1.24	Erosion of natural deposits; Water additive which promotes strong teeth; Discharge from fertilizer and aluminum factories.		
Nitrate (ppm)	2022	Yes	10	10	1.68	1.64 to 1.68	Runoff from fertilizer use; industrial or domestic wastewater discharges; erosion of natural deposits.		



- 1,1,1-Trichloroethane
- 1,1,2-Trichloroethane
- 1,1-Dichloroethene
- 1,2,4-Trichlorobenzene
- 1,2-Dibromo-3-chloropropane
- 1,2-Dichloroethane
- 1,2-Dichloropropane
- 2,4,5-T
- 2,4,5-TP (Silvex)
- 2,4-D
- 2,4-DB
- 3,5-Dichlorobenzoic Acid
- 3-Hydroxycarbofuran Acifluorfen Alachlor
- Aldicarb
- Aldicarb Sulfone Aldicarb Sulfoxide Aluminum - Total
- Antimony Total Arochlor-1016
- Arsenic
- Arochlor-1221 Arochlor-1232 Arochlor-1242

- Arochlor-1248 Arochlor-1254
   Arochlor-1260 Arsenic Total
- Benzene
- Benzo(a)pyrene Beryllium Total
- cis-1,2-Dichloroethene Cobalt -Total
- Cyanide, Total
- Dalapon
- Di(2-ethylhexyl)adipate Di(2ethylhexyl)phthalate
- Dicamba
- Dichloroprop
- Dinoseb
- Ethyl Dibromide
- Endrin
- Ethvl Benzene
- Gamma-Chlordane
- Heptachlor
- Heptachlor epoxide Hexachlorobenzene
- Hexachlorocyclopentadiene Iron –

- Total
- Manganese Total
- Mercury Total
- Methiocarb
- Methomyl
- Methoxychlor
- Methyl tert-Butyl ether (MTBE)
   Methylene chloride
- Molybdenum Total
   Monobromoacetic Acid Nickel Total
- Oxamyl (Vydate) Pentachlorophenol Perchlorate
- Picloram
- Silver Total
- Simazine (Princep)
- Styrene
- Thallium Total
- Toluene
- Toxaphene
- trans-1,2-Dichloroethene

### Trichloroethene (TCE)

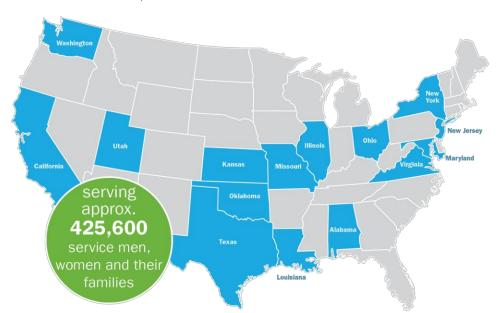
- Vinyl chloride
- Xylene (total)
- Zinc Total



### **About Us**

With a history dating back to 1886, **American Water Works Company, Inc.** (NYSE: AWK) is the largest and most geographically diverse U.S. publicly traded water and wastewater utility company. The company employs more than 6,800 dedicated professionals who provide regulated and market-based drinking water, wastewater and other related services to an 15 million people in 46 states. American Water provides safe, clean, affordable and reliable water services to our customers to make sure we keep their lives flowing.

**American Water's Military Services Group**, a subsidiary of American Water, owns and operates water and wastewater systems on 17 military installations, serving approximately 425,600 service men, women and their families. For more information, visit **amwater.com** and follow us on Twitter and Facebook.



### MILITARY SERVICES SITE LOCATIONS

### **ALABAMA**

Fort Rucker

#### **CALIFORNIA**

Vandenberg Air Force Base

### **ILLINOIS**

Scott Air Force Base

### KANSAS

Fort Leavenworth

### LOUISIANA

Fort Polk

### **MARYLAND**

Fort Meade

### **MISSOURI**

Fort Leonard Wood

### **NEW JERSEY**

Picatinny Arsenal

### **NEW YORK**

U.S. Army Garrison West Point

### OHIO

Wright-Patterson Air Force Base

### **OKLAHOMA**

Fort Sill

### **TEXAS**

Fort Hood

Joint Base San Antonio

### UTAH

Hill Air Force Base

#### **VIRGINIA**

Fort A.P Hill

Fort Belvoir

### **WASHINGTON**

Joint Base Lewis-McChord

### How to **Contact Us**

If you have any questions about this report, your drinking water, or service, please contact American Water JBSA, Monday to Friday, 7 a.m. to 4 p.m. at 210-965-8574



### WATER INFORMATION SOURCES

United States Environmental Protection Agency (USEPA): <a href="https://www.epa.gov/safewater">www.epa.gov/safewater</a>

Safe Drinking Water Hotline: (800) 426-4791

Centers for Disease Control and Prevention: www.cdc.gov

American Water Works Association: www.awwa.org

Water Quality Association: www.wqa.org

National Library of Medicine/National Institute of Health: www.nlm.nih.gov/medlineplus/drinkingwater.html

## This report contains important information about your drinking water. Translate it, or speak with someone who understands it at 210-965-8574

This report contains important information about your drinking water. Translate it, or speak with someone who understands it at 1-888-237-1333.

Este informe contiene información muy importante sobre su agua potable. Tradúzcalo o hable con alguien que lo entienda bien al 1-888-237-1333.

Ntawm no yog ib co lus qhia tseem ceeb heev txog koj cov dej seb huv npaum li cas. Yog tias koj xav tau kev pab txhais cov lus qhia no, thov hu rau peb ntawm 1-888-237-1333.

這是關於您的水質的十分重要的資訊。如果您需要幫助翻譯此資訊 請致電 1-888-237-1333 與我們聯繫。

आपके पानी की गुणवत्ता के बारे में यह बहुत महत्वपूर्ण सूचना है। यदि इस सूचना के अनुवाद के लिए आपको सहायता की जरूरत हो, तो कृपया 1-888-237-1333 र हमें काल करें।

Это очень важная информация о качестве Вашей воды. Если Вам требуется перевод этой информации, позвоните нам по телефону 1-888-237-1333.

Ito ay isang napakahalagang impormasyon tungkol sa kalidad ng iyong tubig. Kung iyong kailangan ng tulong sa pagsalin ng impormasyon na ito, mangyaring tumawag sa amin sa 1-888-237-1333.

Đây là thông tin rất quan trọng về chất lượng nước của quý vị. Nếu quý vị cần thông dịch thông tin này, xin gọi chúng tôi theo số 1-888-237-1333.